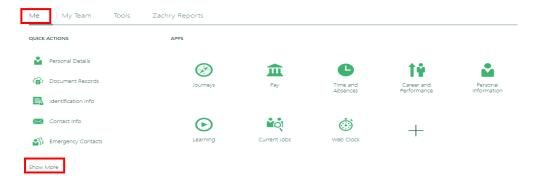


Step-by-Step Instructions

Skills and Qualifications

Performed by: Employee

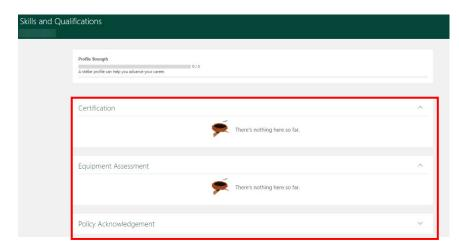
1. From the **Homepage**, navigate to the **Me** section and click on **Show More** under the Quick Actions section.



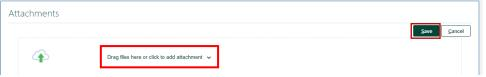
2. From the Career and Performance section, click on **Skills and Qualification**.



 After clicking on Skills and Qualifications, the page below appears allowing you to view Certifications, Equipment Assessment, and Policy Acknowledgement. Optionally, employees are able to upload any additional Attachments. To do this click on Edit under the Attachments section.



4. Upload the file in the **Drag files here or click to add attachment** section and click **Save**.



Page 1 of 1 Last Updated: 9/6/2023